SURF RESEARCH DRIVE - ONLINE

ERASMUS UNIVERSITY ROTTERDAM

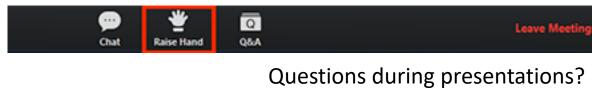
6TH APRIL 2020 STARTING AT 09:30

Part 1 – for Researchers

- Presentation
- Live demo
- First rounds of questions
 - Break
- Hands-on in breakout rooms
 - Break
- Open questions

End ca. ~11:00

(~30 min) (~15 min) (~15 min) (~15 min) (~30 min) (~10 min) (~20 min)



Questions during presentations? Raise a hand ©




Hans van Piggelen

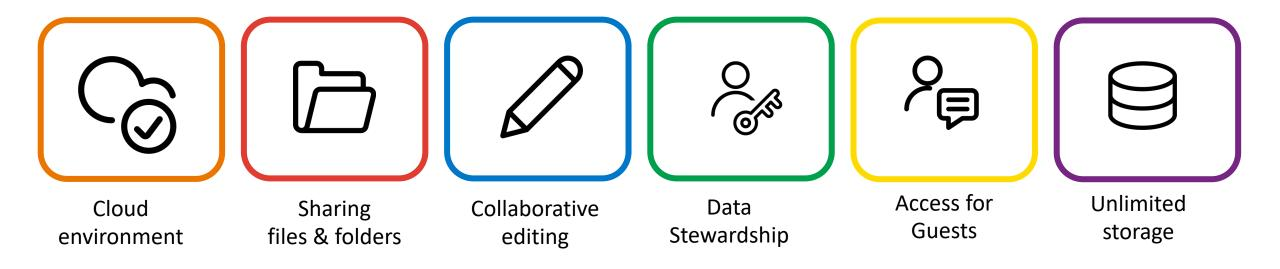
Claudia Behnke




What is Research Drive?



WHAT IS RESEARCH DRIVE?



WHAT IS RESEARCH DRIVE NOT?



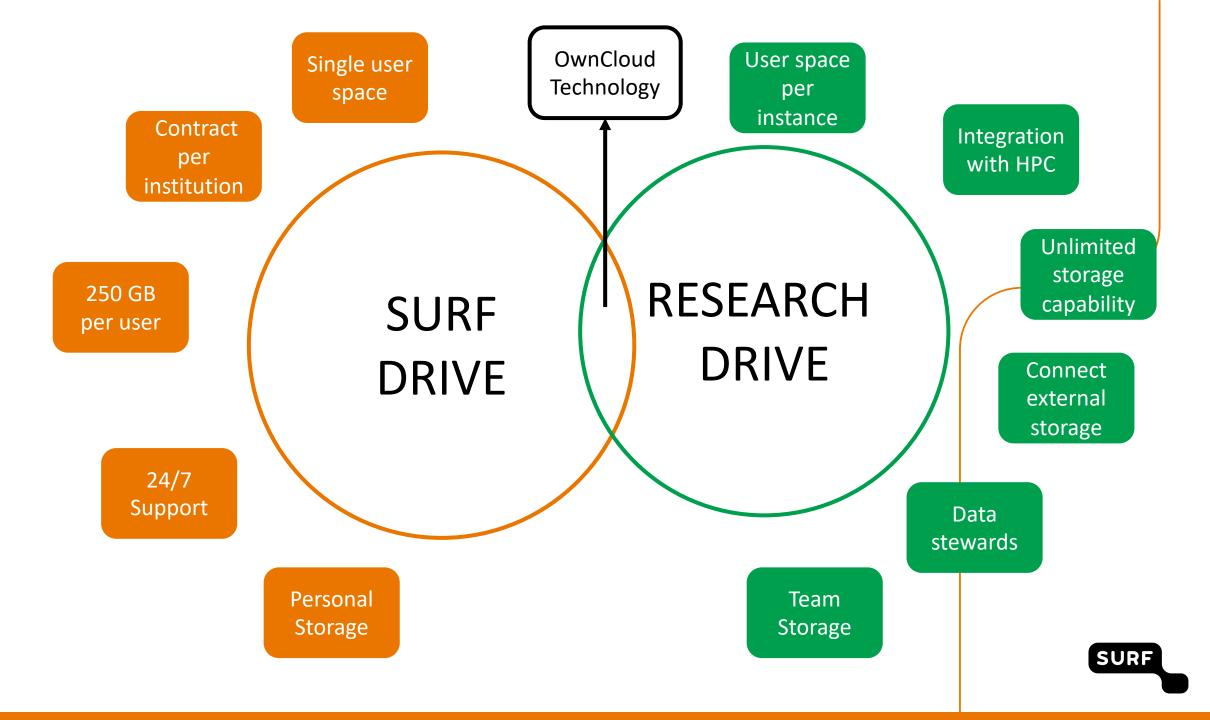
Long-term archiving

Data publishing

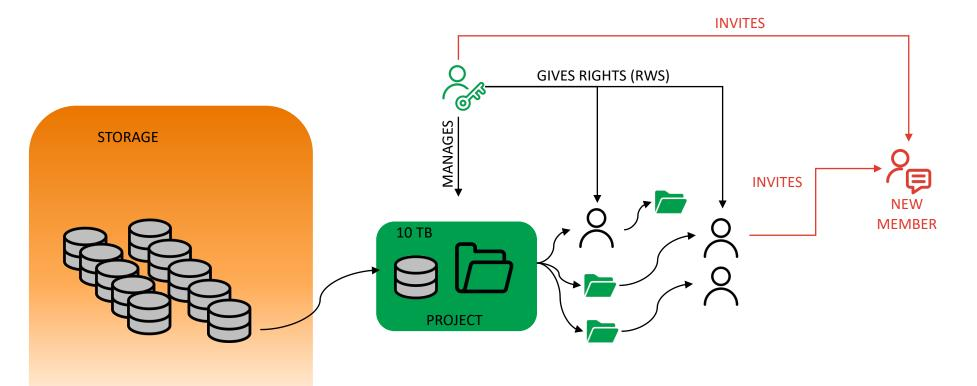


1111

TITLE

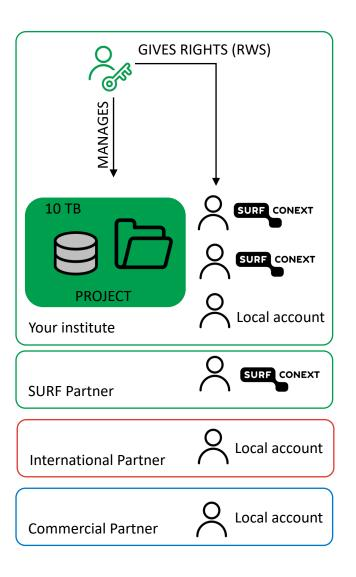


Rights & Responsibilities in Research Drive – Community instances



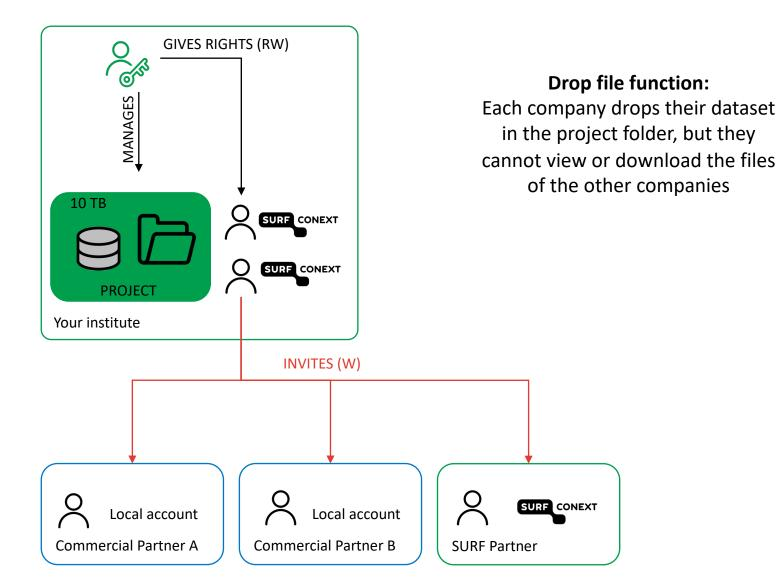


Enabling collaborative research





Enabling collaborative research



STORE DATA – ACCESS DATA

Web Brower Interface



OwnCloud desktop client



WebDaV client

(5
ē	Б

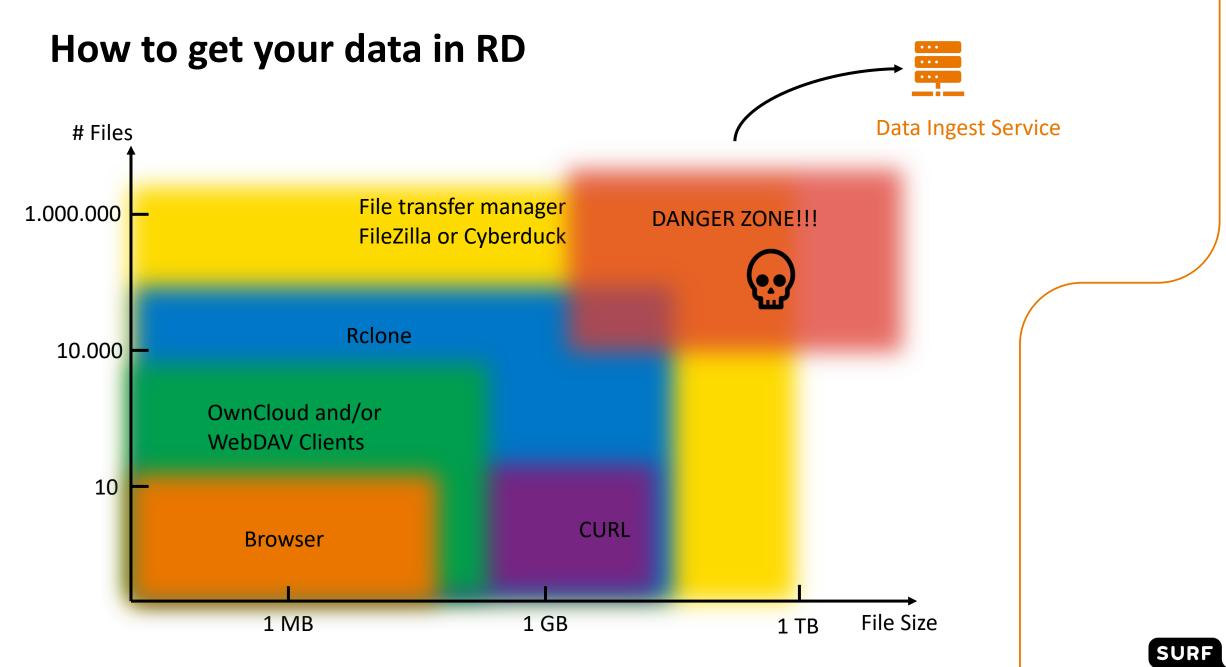
- Data stays in cloud
- Access and modification of data via build-in applications or download
- Local copy of data is created on machine
- Access and modification of data offline possible
- Automatic resyncing

- Data stays in cloud but is visible as file system in computer
- Access and modification of data via local applications

- No access for offline users
- Limited amount of build in applications
- Modified data needs upload again

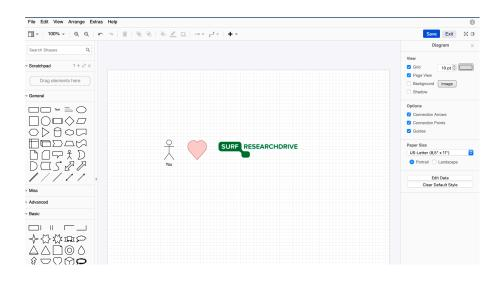
- "Out-of sync" data is possible
- Large amount of data should not be synchronized
- Local copy of data is created on machine

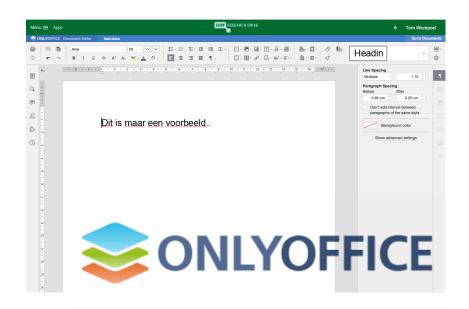
- No access for offline users
- Limited capacity when it comes to many files



App integrations

- OnlyOffice collaborative document editing
 - Jupyter Hub, application for running and sharing notebook documents
 - Draw.IO, create and share diagrams or flow chart
 - Interactive Tutorial





SUR





HANDS ON -LET'S START!

Demo environment



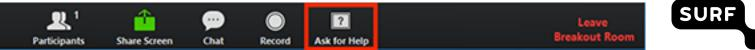
https://demo.data.surfsara.nl/

- Accounts:
- Username: demo1 / password: wachtwoord1 (for breakout room 1)
- Username: demo2 / password: wachtwoord2 (for breakout room 2)
- Username: demo3 / password: wachtwoord3 (for breakout room 3)

• Username: demo15 / password: wachtwoord15 (for breakout room 15)

Work in teams inside your breakout rooms! ~30 min

You can record your screen if you want Call for help if you need us



۲

. .

• •

HAPPY SHARING!

👤 Claudia Behnke & Hans van Piggelen



www.surf.nl



Driving innovation together

Driving innovation together

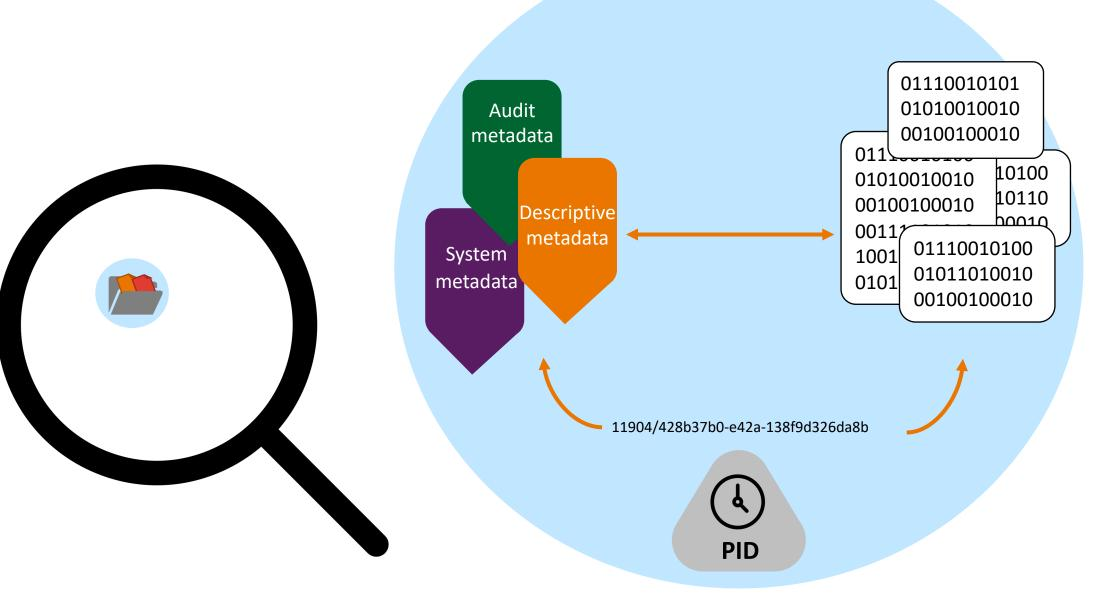
This presence comes under a Creative Commons Attribution 4.0 International-license.

This presentation comes under a <u>Creative Commons Attribution 4.0 International-license</u>.

- For information on linked websites, other licenses and conditions may apply.
- The following rights are not changed by the license and thus remain in effect:
 - 1. Patent Rights and trademark rights
 - 2. The rights of others, either on parts of this website or on the manner in which the website is used, such as portrait rights or privacy rights.



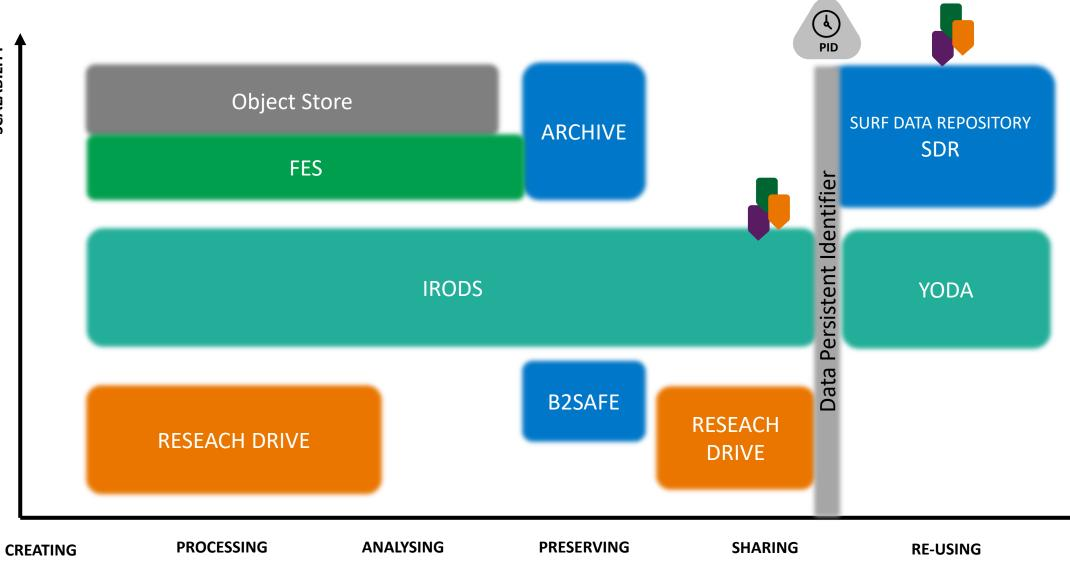
Data, what is it?





Services at DS

SCALABILITY



Projectfolder Details -

Project Details

status ACTIVE

Project Membership

User	Role
	member data_steward member

Contract Details

Contract id Contract einddatum 2028-01-01 00:00:00 Storage Overview Storage gebruik 2.7GB Storage quotum 5000.0GB Verwijder Projectfolder Change Quotum

